

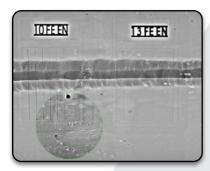
Portable constant potential X-ray generators optimized for Digital Radiography with focal spot down to 200 μm !

APPLICATIONS

- Aeronautic
- Aerospace
- > Piping (in power, petrochemical or pharmaceutical plants)
- Composite materials



- High voltage electric lines and pylons
- Historical assets
- Shipyards



KEY FEATURES

Portability

Lightweight unit. With embedded batteries, X-ray anything, anywhere at any time ! Powered from the mains or from batteries

Large range of applications : X-ray anything from paper up to 1'' (25.4 mm Fe) and higher according to your image quality expectation

Change kV and mA <u>during X-ray shot</u> for quick and easy image adjustment !

High image quality thanks to small focal spot down to 200 μm !

Spatial resolution improvement with geometrical enlargement. Now, you can X-ray objects at distance. **µGemX** solves access problems.

No more geometrical distortion on curved objects ! Associated to a DDA, μ GemX is a Perfect tool for pipe inspection.

360° handle for easy X-ray beam direction adjustment

X-RIS laser pointers and filters are easy to fix on your GemX thanks to magnets



kV and mA real time

From 20 up to 200 kV

Image quality

adjustment



Smart accessories design

GemX SPECIFICATIONS



Model	kV min / max	mA min / max	Window	Focal spot * (mm) <i>EN12543</i>	Size (mm) without handle	Weight (kg) batteries included
μ <mark>G</mark> emX-150	50 / 150	0.1 / 2.0	AI	0.2	287 x 282 x 193	16,3
GemX-150	20 / 150	0.1/2.0	Be	0.5 x 0.7	287 x 282 x 193	16,3
GemX-160	50 / 160	0.1 / 2.0	AI	0.5 x 0.7	287 x 282 x 193	16,3
GemX-200	50 / 200	0.1/2.0	AI	0.5 x 0.7	314 x 358 x 226,5	25

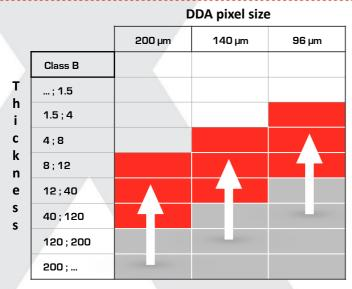
- Typical duty cycle at 20°C : 1/3
- Universal power supply : 26 to 54 Vdc
- Built-in LiPo batteries. Battery life time :
 60 minutes X-ray at full power
- Insulation : oil
- Smart 360° handle for easy set-up

- Beam type : constant potential
- Beam angle: 45° x 45°
- Bluetooth (V 4.0), up to 80m wireless control
- Wired ethernet communication
- CE and NFC 74100 compliant

GemX ACCESSORIES

- Laser centering device
- Lead cap for tube for safe warmups and seasonings
- Magnetic filters holder
- Tripod
- Flashing lights and buzzers available
- Cable reel with 40m ethernet cable
- Carrying case
- Maestro Control software

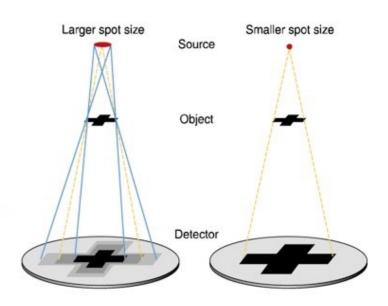
IMAGE QUALITY AND CLASS B IMPROVEMENT THANKS TO µGemX



- 200 μm Pixel Size Thickness : 120 mm -> 8 mm
- 140 μm Pixel Size Thickness : 40 mm -> 4 mm

X-RAY IMAGING SOLUTIONS

96 μm Pixel Size - Thickness : 8 mm -> 1,5 mm



www.xris.eu

